

Monthly Telehealth Regional Tracker, January 2022

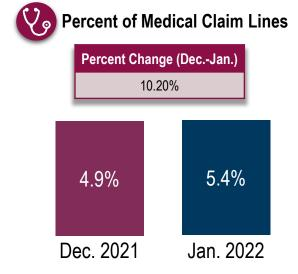
United States

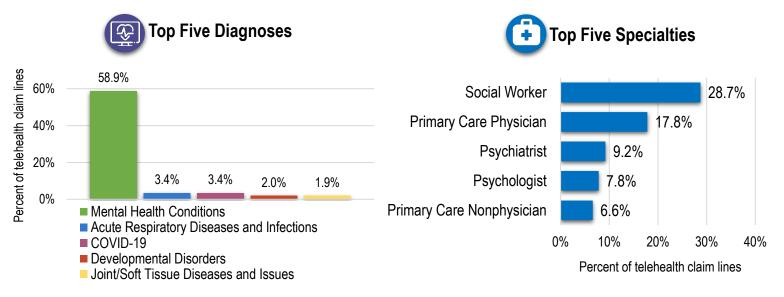


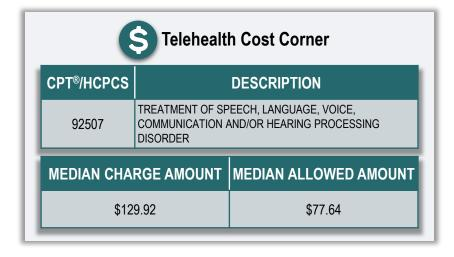


Top Five Procedure Codes by Utilization In order from most to least common

CPT®/HCPCS	DESCRIPTION	PERCENT OF TELEHEALTH CLAIM LINES
90837	PSYCHOTHERAPY, 1 HOUR	23.1%
99213	ESTABLISHED PATIENT OFFICE OR OTHER OUTPATIENT VISIT, 20-29 MINUTES	15.8%
99214	ESTABLISHED PATIENT OFFICE OR OTHER OUTPATIENT VISIT, 30-39 MINUTES	15.6%
90834	PSYCHOTHERAPY, 45 MINUTES	11.3%
90833	PSYCHOTHERAPY WITH EVALUATION AND MANAGEMENT VISIT, 30 MINUTES	3.5%







Source: FH NPIC® database of more than 36 billion privately billed medical and dental claim records from more than 70 contributors nationwide. Copyright 2022, FAIR Health, Inc. All rights reserved. CPT © 2021 American Medical Association (AMA). All rights reserved.